



## **Features**

- Advanced Multiple Quantum Well (MQW) Distributed Feedback (DFB) Laser Design
- □ High-speed up to 2.5 Gbps
- Engineered Specifically for SONET transmitter applications
- Industry-standard 14-pin Butterfly package
- □ 1-meter SMF-28 Fiber Pigtail

## **Applications**

- □ SONET 2.5 Gbps transmitter
- □ Intermediate and long-distance fiberoptic transmitter

# Description

The DFB-1310-BF-xx-2.5-xx series of Multi-Quantum Well (MQW) Distributed Feedback (DFB) lasers have been designed specifically to satisfy the requirements of SONET transmission.

The devices feature high output power and wide operating temperature range.

Their 14-pin butterfly packages are pincompatible with standard SONET OC-48 devices.





#### **Absolute Maximum Ratings**

Parameter	Symbol	Condition	Min	Max	Unit
Operating Case Temperature	Тс	I=Iop	-20	65	°C
Storage Temperature	Tstg		-40	85	°C
Laser Forward Current	If			120	mA
Laser Reverse Bias	Vr			2	V
Photodiode Reverse Bias	V <sub>rpd</sub>			10	V
TEC Current	I <sub>TEC</sub>	-20 °C < T <sub>c</sub> < 65 °C,		1.5	Α
		T <sub>op</sub> =25 °C, I <sub>f</sub> =100 mA			

#### **Electrical and Optical Characteristics**

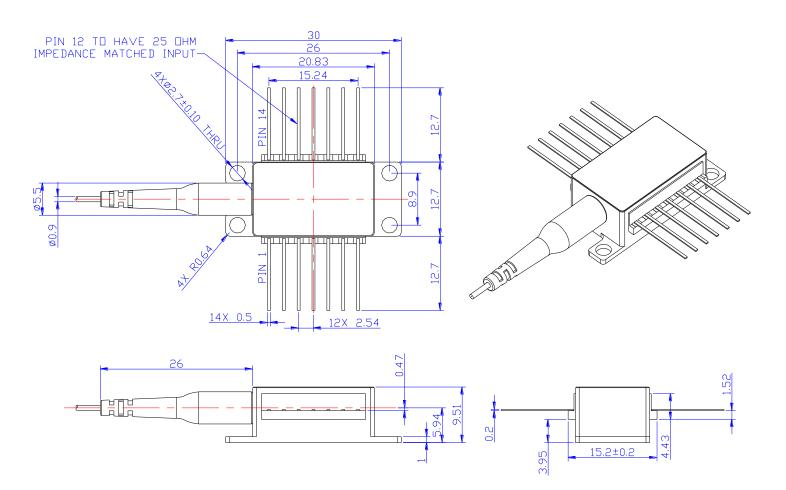
Parameters are over operating temperature range unless otherwise noted.

Parameter	Symbol	Min	Тур	Max	Unit	Test Conditions
Operating Temperature	Т	-20		65	°C	
Optical Output Power*	Po	4.0		31.0	mW	CW
Threshold Current	$\mathrm{I}_{th}$		12	18	mA	T <sub>L</sub> =25 °C
Forward Voltage	V <sub>F</sub>		1.2	1.7	V	P <sub>o</sub> =P <sub>r</sub>
Modulation Current	I <sub>mod</sub>	13		100	mA	P <sub>o</sub> =P <sub>r</sub>
Slope Efficiency	SE	200		450	µW/mA	CW, $P_0 = P_r$ , $P_0 \ge 6 \text{ mW}$
-		70			µW/mA	CW, $P_0 = P_r$ , $Po = 4 \text{ mW}$
Center Wavelength	λα	1300	1310	1320	nm	P <sub>o</sub> =P <sub>r</sub> , CW
Spectral Width (-20 dB)	Δλ		0.1	1.0	nm	P <sub>o</sub> =P <sub>r</sub>
Side-mode Suppression	SMSR	30	40		dB	P <sub>o</sub> =P <sub>r</sub>
Ratio						
Rise/Fall Times	t <sub>R</sub> , t <sub>F</sub>			0.1	ns	$P_0 = P_r Peak$ , 20% to 80%
Relaxation Oscillation	f <sub>R</sub>		4.5		GHz	P <sub>o</sub> =P <sub>r</sub>
Frequency						
Monitor Current	I <sub>mon</sub>	10		100	μ <b>A/mW</b>	V <sub>rpd</sub> =5 V
Monitor Dark Current	I <sub>D</sub>			200	nA	V <sub>rpd</sub> =5 V
Optical Isolation	ISO	30			dB	CW
Relative Intensity Noise	RIN		-140	-130	dB/Hz	P <sub>o</sub> =P <sub>r</sub> , at 2200 MHz
Tracking Error	γ	-0.5		0.5	dB	$I_{mon}=const, \gamma=10 log (P_o/P_r) [dB]$
Thermistor Resistance	Rt	9.5		10.5	kΩ	T=25 °C
Thermistor B Constant	В		3900		К	T=25 °C
TEC Current	Ic			1.0	Α	ΔT=40°C
TEC Voltage	Vc			2.0	V	ΔT=40°C

\* See Ordering Options for output power ratings available.

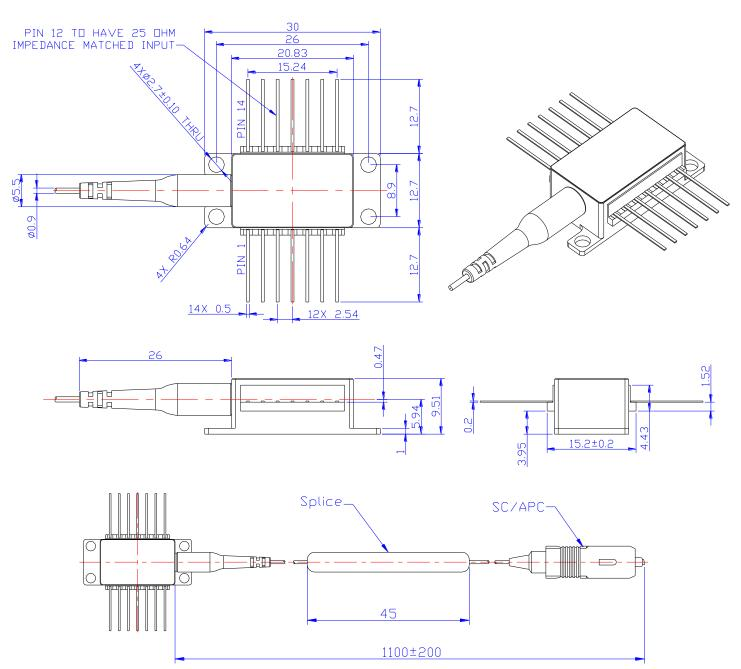


#### Outline Diagram (for $P_o \ge 6 \text{ mW}$ ) Dimensions are in millimeters





# Outline Diagram including splice (for P<sub>o</sub> < 6 mW) Dimensions are in millimeters



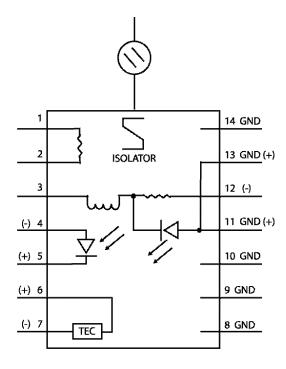
Unit: mm

01-00-0049 REV 012

4



#### **Electrical Schematics**

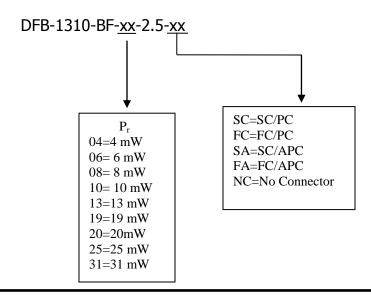


#### **Pin Information**

Pin No.	Description
1	Thermistor
2	Thermistor
3	Dc Laser Bias (-)
4	MPD Anode (-)
5	MPD Cathode (+)
6	Thermoelectric Cooler (+)
7	Thermoelectric Cooler (-)
8	Case Ground
9	Case Ground
10	Case Ground
11	Laser Common (+), Case Ground
12	Laser Modulation (-)
13	Laser Common (+), Case Ground
14	Case Ground

Figure 1. Laser Schematic

## **Ordering Options**



#### 01-00-0049 REV 012



#### Safety Information

All versions of this laser are Class 1M laser products per IEC<sup>1</sup>/EN<sup>2</sup> 60825-1:2001-08. Users should observe safety precautions such as those recommended by ANSI<sup>3</sup> Z136.1-2000, ANSI Z36.2-1997 and IEC 60825-1:2001-08.

#### Notes about Laser Safety Class:

The Food and Drug Administration's Center for Devices and Radiological Health (FDA/CDRH) in the USA has decided to harmonize their requirements with 21 CFR 1040.10 and 1040.11 with the IEC/EN 60825-1 and IEC/EN 60601-2-22 standards. This process has not yet happened and in the interim, the CDRH agency has released 'Laser Notice No.50' to reduce the regulatory burden. This notice allows IEC/EN classification and labeling of lasers within the USA.

#### IEC<sup>1</sup>/EN<sup>2</sup> 60825-1 Laser Class

**Class 1M**: laser is safe for all conditions of use except when passed through magnifying optics such as microscopes and telescopes. Class 1M lasers produce large-diameter beams, or beams that are divergent. The MPE for a Class 1M laser cannot normally be exceeded unless focusing or imaging optics are used to narrow the beam. If the beam is refocused, the hazard of Class 1M lasers may be increased and the product class may be changed. A laser can be classified as Class 1M if the total output power is below (IEC/EN) class 3B but the power that can pass through the pupil of the eye is within Class 1.

#### FDA Laser Class

**Class IIIB**: moderate power lasers (cw: 5-500 mW, pulsed: 10 J/cm<sup>2</sup> or the diffuse reflection limit, whichever is lower). In general Class IIIB lasers will not be a fire hazard, nor are they generally capable of producing a hazardous diffuse reflection. Specific controls are recommended.

This product does not conform to 21 CFR 1040.10 and 1040.11. Consequently, this laser module is only intended for use as a component by manufacturers of electronic products and equipment.

Wavelength =1270 - 1610 nm Maximum Power = 75mW Single-mode fiber pigtail Fiber Numerical Aperture = 0.14

Labeling is not affixed to the laser module due to size constraints; rather, labeling is placed on the outside of the shipping box.

This product is not shipped with a power supply.

Caution: use of controls or adjustments or performance of procedures other than those specified herein may result in hazardous radiation exposure.



classified in accordance with IEC 60825-1: 2001-08

(1) IEC is a registered trademark of the International Electrotechnical Commission

(2) Within Europe the IEC standard has been adopted as a European Normative standard known as EN 60825, and each European country will have its own version of this standard, for example, the British Standards version known as BS EN 60825. There can be small differences between the different countries versions of EN 60825, and these are in part caused by the process of translating the standard into the native language of that country.

(3) ANSI is a registered trademark of the American National Standards Institute.

## 01-00-0049 REV 012